





Games are a great way for children to interact with the environment. This way, it gets acquainted with the things it is surrounded by, and additionally learns useful skills. Simple manipulations contribute to the child's development: mental, physical and aesthetic. But! Educational games will be beneficial only if you have the right equipment and materials. Let our company take care of this. We sell colorful sorting games, puzzles, fidgeting toys and other toys that our craftsmen make with great love.

# UBumblebees is a family business that we value!

UBumblebees is not just a company. It is a family business that we do with great pleasure. Our goal is not just to make and sell another toy, but our goal is to make you and your kids happy. Our wish is to give you positive emotions and be useful with the products we put a piece of our soul into.

# What types of educational toys do we offer?

Our company makes educational toys that children adore. They are colorful and interesting. Here you will find a lot of different sorting games, which help your baby to learn numbers and letters with ease. It will discover and learn different types of animals and also learn about their babies.

Our games helps with active development of memory and attention, and also mastering necessary skills for the child. Your child can do all of this while having fun! Puzzles, fidgeting toys and sorting games are designed in such a way that the baby can play by itself, giving you the opportunity to relax and spend some time for yourself or taking care of the household.

# Educational toys that are suitable for children and meet their age-specific characteristics

Our employees love children and are well aware of their age-specific characteristics. That is why we are able to make useful toys that contribute to the full development of children by playing.

We care about potential risks and hazards and the safety of the products that your children will get into their hands, so we pay special attention to the quality of materials. All game elements are carefully designed and thought through. They have the right design and optimal size for the child.

We want your child to have the most fun and enjoy the toy you purchased from us for as long as possible, that is why we take responsibility for our products. We provide warranty, and the opportunity to exchange the items in case they are defect.

Order vivid, unusual and useful wooden educational toys with delivery across Ukraine!

# **UBumblebees - We develop the future!**



#### PSF136 | PUZZLE

## **Ukrainian Cat**

Contour Puzzle - an interesting educational game. All pieces can be removed easily by flipping the puzzle over or by taking them out piece by piece using your fingers, while the puzzle's contours (yellow colored) stay in place. Your child's task is to assemble the puzzle correctly - the contours are a great hint.



∑ Size: 33×24 cm



PSF131 | PUZZLE

# Amazing Animals – 2

Six different cards, which are divided into three parts of an animal – these parts have to be assembled on the board. Each part of one card can be exchanged with with the corresponding part of another card – you can assemble a «fox», but you can also assemble a «panda-fox-sheep». The pieces can be easily removed with your fingers. Use your imagination and mix the puzzle pieces.



Size: 33×24 cm



## PSF134 | PUZZLE **Collect Animals**

Items included: 39 pieces and 13 cards with pictures of animals. Your child's task: Assemble the animal just like on the picture. You can also create your own animals: Just add tiger-ears or a dog-

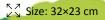


<sup>►</sup> Size: 15×11×6 cm



PSF133 | PUZZLE















PSF021 | SORTING-PUZZLE

# Wild and pet animals

Items included: 40 pieces and a bright cupboard, split into two chests, which the child uses to sort the animals: Wild animals in the forest, pet animals in the farm. Additionally to the animals, there are also fruits, vegetables, berries and mushrooms, which the child has to sort correctly: The mushroom grows in the forest, and the tomato on the field.



<sup>K, 7</sup>
∠ Size: 17×14×7 cm / 3×3 cm

PSF091 | SORTING-PUZZLE

## **Edible-unedible**

Items included: 40 pieces and chests in form of a fridge, bathroom, wardrobe for toys, cupboard, dining table and a usual wardrobe. The task of the child: Sort the items by the correct chests: Socks go into the wardrobe, the meal goes onto the dining table, toothpaste goes into the bathroom. The girls name from the game is Yasya.





#### PSF129 | SORTING PUZZLE

# **Garbage-sorting**

Items included: 48 pieces and 6 containers. Carefully inspect the game with your child. Tell them, why it is important to sort your garbage. Ask about the name of the profession, which prevents us from drowning in a mountain of garbage. Lay out all pieces and ask your child to tell you what is illustrated on them, for example: a glass jar, a newspaper. Sort all items by the containers and make it a race for time. Tell them where our garbages comes from, where it gets taken and what the name of recycling-factory is. Does your child already know that throwing garbage on the ground, in the forest after a picknic is forbidden? Start forming useful habits from childhood by playing.













#### PSF127 | PUZZLE

# Color, count and directions: Tractors

Square-shaped pieces. You have to assemble the puzzle using all pieces with different colored tractors. You can also count all tractors and learn different colors and directions. The set includes 15 pieces.



<sup>K, 7</sup>
∠ Size: 23×16 cm



PSF135 | SORTING PUZZLE

## **Ferris wheel**

In this set you can find 64 pieces for sorting various and different colored geometrical figures. Your child's task: Sort everything correctly using the spinning barrel. Learn colors, count, and geometrical figures. You can use the stencils with figures for painting. Grow and learn by playing. The set includes 64 geometrical figures.



<sup>K</sup>

✓ Size: 17×19 cm



#### PSF130 | KIDS CARD GAME

#### Panorama: Farm

«Panorama: Farm» – A transition from flat surfaces to perception of space. The game – trainer for your motoric skills; Your task – insert the piece in a right angle. Excessively active children learn to concentrate, to have a sense of direction, to learn eyeballing and improve their vocabulary. Your child can create a picture using scheme-cards and create a story to tell. This is a perfect helper for learning adjectives: Place the cow to the right of the cat in front of the fence. The set includes 47 pieces + 24 tasks.



<sup>K, 7</sup>
∠ Size: 16×23×5 cm



#### PSF114 | SHAPE-PUZZLE

## **Transport** – 1 (with hints)

Small-sized shape-puzzle with the silhouette of each mean of transport. The puzzle's borders improve fine motor skills (directly linked to development of language skills), movement coordination, sense of feel and touch, help to learn counting from 1 to 4, being able to compare sizes (small big, smaller bigger).



∑ Size: 16×12 cm



PSF115 | SHAPE-PUZZLE

## **Transport – 2** (with hints)

Small-sized shape-puzzle with the silhouette of each mean of transport. The puzzle's borders improve fine motor skills (directly linked to development of language skills), movement coordination, sense of feel and touch, help to learn counting from 1 to 4, being able to compare sizes (small big, smaller bigger).



∑ Size: 16×12 cm



#### PSF116 | SHAPE-PUZZLE

## Toys - 1 (with hints)

Small-sized shape-puzzle with the silhouette of each toy. The puzzle's borders improve fine motor skills (directly linked to development of language skills), movement coordination, sense of feel and touch, help to learn counting from 1 to 4, being able to compare sizes (small big, smaller bigger).



Size: 16×12 cm



PSF117 | SHAPE-PUZZLE

# Toys - 2 (with hints)

Small-sized shape-puzzle with the silhouette of each toy. The puzzle's borders improve fine motor skills (directly linked to development of language skills), movement coordination, sense of feel and touch, help to learn counting from 1 to 4, being able to compare sizes (small big, smaller bigger).













#### PSF118 | SHAPE-PUZZLE

## Clothes - 1 (with hints)

Small-sized shape-puzzle with the silhouette of each piece of clothing. The puzzle's borders improve fine motor skills (directly linked to development of language skills), movement coordination, sense of feel and touch, help to learn counting from 1 to 4, being able to compare sizes (small big, smaller bigger).



Size: 16×12 cm





PSF119 | SHAPE-PUZZLE

Clothes - 2 (with hints)

able to compare sizes (small big, smaller bigger).

Bumblebeer

Small-sized shape-puzzle with the silhouette of each piece of clothing. The puzzle's borders improve fine motor skills (directly

linked to development of language skills), movement coordination,

sense of feel and touch, help to learn counting from 1 to 4, being

Size: 16×12 cm



#### PSF120 | SHAPE-PUZZLE

#### Furniture - 1 (with hints)

Small-sized shape-puzzle with the silhouette of each piece of furniture. The puzzle's borders improve fine motor skills (directly linked to development of language skills), movement coordination, sense of feel and touch, help to learn counting from 1 to 4, being able to compare sizes (small big, smaller bigger).



PSF121 | SHAPE-PUZZLE

## Furniture - 2 (with hints)

Small-sized shape-puzzle with the silhouette of each piece of furniture. The puzzle's borders improve fine motor skills (directly linked to development of language skills), movement coordination, sense of feel and touch, help to learn counting from 1 to 4, being able to compare sizes (small big, smaller bigger).





#### PSF122 | SHAPE-PUZZLE

# **Vegetables** (with hints)

Small-sized shape-puzzle with the silhouette of each vegetable. The puzzle's borders improve fine motor skills (directly linked to development of language skills), movement coordination, sense of feel and touch, help to learn counting from 1 to 4, being able to compare sizes (small big, smaller bigger).



PSF123 | SHAPE-PUZZLE

#### Fruits (with hints)

Small-sized shape-puzzle with the silhouette of each fruit. The puzzle's borders improve fine motor skills (directly linked to development of language skills), movement coordination, sense of feel and touch, help to learn counting from 1 to 4, being able to compare sizes (small big, smaller bigger).





Size: 16×12 cm
 Size



#### PSF124 | SHAPE-PUZZLE

<sup>™</sup>⁄<sub>2</sub> Size: 16×12 cm

## **Dinosaurs** (with hints)

Small-sized shape-puzzle with the silhouette of each dinosaur. The puzzle's borders improve fine motor skills (directly linked to development of language skills), movement coordination, sense of















#### PSF053 | SHAPE-PUZZLE

## Pets - 1 (with hints)

Small-sized shape-puzzle with the silhouette of each pet. The puzzle's borders improve fine motor skills (directly linked to development of language skills), movement coordination, sense of feel and touch, help to learn counting from 1 to 4, being able to compare sizes (small big, smaller bigger).






<sup>K, 7</sup>
∠ Size: 16×12 cm



#### PSF054 | SHAPE-PUZZLE

# Pets - 2 (with hints)

Small-sized shape-puzzle with the silhouette of each pet. The puzzle's borders improve fine motor skills (directly linked to development of language skills), movement coordination, sense of feel and touch, help to learn counting from 1 to 4, being able to compare sizes (small big smaller bigger)





<sup>►, 7</sup> Size: 16×12 cm



#### PSF055 | SHAPE-PUZZLE

## Sea Animals - 1 (with hints)

Small-sized shape-puzzle with the silhouette of each sea animal. The puzzle's borders improve fine motor skills (directly linked to development of language skills), movement coordination, sense of feel and touch, help to learn counting from 1 to 4, being able to compare sizes (small big, smaller bigger).




<sup>™</sup>⁄<sub>2</sub> Size: 16×12 cm



PSF056 | SHAPE-PUZZLE

## Sea Animals - 2 (with hints)

Small-sized shape-puzzle with the silhouette of each sea animal. The puzzle's borders improve fine motor skills (directly linked to development of language skills), movement coordination, sense of feel and touch, help to learn counting from 1 to 4, being able to compare sizes (small big, smaller bigger).



Size: 16×12 cm



#### PSF057 | SHAPE-PUZZLE

# Forest Animals - 1 (with hints)

Small-sized shape-puzzle with the silhouette of each forest animal. The puzzle's borders improve fine motor skills (directly linked to development of language skills), movement coordination, sense of feel and touch, help to learn counting from 1 to 4, being able to compare sizes (small big, smaller bigger).











#### PSF058 | SHAPE-PUZZLE

## Forest Animals - 2 (with hints)

Small-sized shape-puzzle with the silhouette of each forest animal. The puzzle's borders improve fine motor skills (directly linked to development of language skills), movement coordination, sense of



PSF059 | SHAPE-PUZZLE

## Animals of Africa - 1 (with hints)

Small-sized shape-puzzle with the silhouette of each animal of Africa. The puzzle's borders improve fine motor skills (directly linked to development of language skills), movement coordination, sense of feel and touch, help to learn counting from 1 to 4, being able to compare sizes (small big, smaller bigger).





Size: 16×12 cm
 Size




PSF060 | SHAPE-PUZZLE

## Animals of Africa - 2 (with hints)

Small-sized shape-puzzle with the silhouette of each animal of Africa. The puzzle's borders improve fine motor skills (directly linked to development of language skills), movement coordination, sense of feel and touch, help to learn counting from 1 to 4, being able to compare sizes (small big, smaller bigger).






Size: 16×12 cm



PSF061 | SHAPE-PUZZLE

## **Animals of the Arctica** and Antarctica (with hints)

Small-sized shape-puzzle with the silhouette of each animal of the Arctica and Antarctica. The puzzle's borders improve fine motor skills (directly linked to development of language skills), movement coordination, sense of feel and touch, help to learn counting from 1 to 4, being able to compare sizes (small big, smaller bigger).



Size: 16×12 cm



PSF062 | SHAPE-PUZZLE

#### **Birds** (with hints)

Small-sized shape-puzzle with the silhouette of each bird. The puzzle's borders improve fine motor skills (directly linked to development of language skills), movement coordination, sense of feel and touch, help to learn counting from 1 to 4, being able to compare sizes (small big, smaller bigger).













PSF094

# Small stencils 12 pieces

The set contains 12 stencils. Everything big starts small. Age: from 2 to 6. A game for improving fine motor skill and preparing your hands for writing. Drawing different lines: straight, wavy, zigzag – for a small child a complicated task. An even more difficult task is to encourage your child to perform one-sided tasks. This game teaches your child to have control of different movements, training muscle memory. There are different stories drawn on each piece, so your child has a fun time learning. Follow the lines with a pen and help the tractor to get to the field, or mothers get to their childs.





<sup>K, 7</sup>
∠ Size: 10×11 cm



PSF095

# Big stencils 6 pieces

The set contains 6 stencils. Everything big starts small. Age: from 2 to 6. A game for improving fine motor skill and preparing your hands for writing. Drawing different lines: straight, wavy, zigzag – for a small child a complicated task. An even more difficult task is to encourage your child to perform one-sided tasks. This game teaches your child to have control of different movements, training muscle memory. There are different stories drawn on each piece, so your child has a fun time learning. Follow the lines with a pen and draw a flying butterfly, a swimming boat and so on.





<sup>K, 7</sup>
∠ Size: 11×16 cm



#### PSF084 | SHAPE-PUZZLE

## **Animal-Faces**

There are 20 cute animal faces on the board. Count the animals and talk with your child about each individual animals sound and what they prefer to eat. Sort the animals by wild animals and pet animals, small and big animals. The animal faces can be easily removed using your fingers, and can be inserted into the base with an individual shape.



Size: 33×24×0,6 cm



PSF097

## **Game «Smart Count»**

Great helper, which contains 40 pieces from 1 to 9: arabic numbers, roman numbers, counting by fingers and items. You can show your child different numbers in a playful way. What is counting: normal and reverse counting. You can learn do add and subtract.





PSF107 | PUZZLE

## Footballs: Color and counting

The set includes 34 pieces for sorting. How to play: The child has to place the pieces with the ball into the correct row, with the mentioned color and the necessary amount of black spots on the ball, or to find the corresponding number from 1 to 5 (additional pieces are included in the set.) All pieces can be exchanged one with another – this means, that the rules of the game can be changed. The game develops your sens for attention, logical thinking and memorizing. Learn colors and counting by playing.



Size: 27×33×0,6 cm



PSF108 | PUZZLE

# Compare and chose: colors and numbers

The set contains 29 pieces. How to play: The child has to place the pieces with parrots, airplanes, fishes, cubes and sweets into the correct row, according to the color and the necessary amount of the characters (pieces with numbers from 1 to 5 for learning to count ). All pieces can be exchanged one with another – this means, that the rules of the game can be changed. The game helps to develop logical thinking and memorizing. Learn colors and numbers by playing.



Size: 33×24×0,6 cm











#### PSF077 | PUZZLE

# The 4th is spare

Our pandas-truckdrivers transport different goods: house devices, furniture, animals, clothes, tools etc. 1st option of playing: Help the pandas to find the 4th spare in each task. For example: Find the wild animal among pet animals, or find the fruit among vegetables. Repeat the name of each item with your child. What links other items? how can you name them using one word only? 2nd option of playing: use pieces to play a game of memory with your child. Cover the items and ask your child to tell where they are hiding.



<sup>K, 7</sup>
∠ Size: 11,5×31×0,6 cm



PSF112 | PUZZLE

## House with tasks

In this house are games for different-sided development of your child. Improve your hearing and visual memory by playing, repeat knowledge about animals and pets, exercise for verbs, adjectives, noun and vocabulary, learn to understand adverbs, improve counting skills. The complete instructions are inside of the house.



Size: 23×17×0,6 cm



#### PSF113 | SORTING PUZZLE

## Feed the dogs

You have to feed the dogs according to their sizes. For example, the big dog eats the big sausage, and the small dog? Now the puppies are fed and satisfied. Let's take them for a walk and put in our backpacks everything necessary. All pieces of the set come in two sizes. Learn the definition of «small and big», «edible or not edible» by playing.







#### PSF109 | SORTING PUZZLE

# **Means of transport**

4 themed chests with different means of transport: By sea, by ground, by air and space. The set includes 40 pieces with realistic pictures for sorting. Your child has to sort the means of transport by categories: Bus – by ground, Ship – by sea. Another option of playing: lay out 3 pieces, for example, which go by air, and the 4th is a train, and ask your child to find the wrong piece.



<sup>™</sup>⁄<sub>2</sub> Size: 28×8,5×8 cm

#### PSF110 | SORTING PUZZLE

## **Animals**

5 themed chests with different types of animals: sea, pets, wild, insects and birds. The set includes 40 pieces with realistic pictures for sorting. Your child has to sort them by category: Fly – Insect, Sparrow – Bird, Cat – Pet etc. Another option of the game: lay out 3 pieces, for example, pets, and the 4th is a shark, and ask your child to find the wrong piece.





Size: 28×8,5×8 cm












#### PSF111 | SHAPE-PUZZLE

## **Police**



PSF020 | SHAPE-PUZZLE

## **Ambulance**

Double-layered puzzle with cat-doctors, which began their shift. Count the cats and give them funny names. Learn by playing!

PSF005 | SHAPE-PUZZLE

# **Bears-Firefighters**

Double-layered puzzle. The Bear-Firefighters hurry in their big and vivid firetruck, in order to take out the fire. The set includes 19 pieces.





<sup>K, 7</sup>
∠ Size: 31×20×0,9 cm



<sup>K, 7</sup>
∠ Size: 32×27 cm





PSD001 | SORTING-GAME

# Household appliances

The game is meant to introduce your child to different household appliances. The set includes 40 themed pieces with images: dirty dishes and things, groceries and dishes, which your child has to sort correctly.



 $^{\nwarrow,7}_{\swarrow,\searrow}$  Size: 12×7,5×24,5 cm / 3,5×3,5 cm



PSD061 | SORTING-GAME

# **Wardrobes with clothes**

Each wardrobe is for certain things: outerwear, hats, casual clothes and shoes. The set includes 40 pieces with images of different types of clothes and shoes, which you have to sort correctly by the themed wardrobes. You can also play a game of memory with the different pieces.



<sup>K, 7</sup>
∠ Size: 12×7,5×24,5 cm / 3,5×3,5 cm



#### PSD081 | SORTING-GAME

## Happy postman

The chest looks like a mailbox. The set includes: 40 themed red, blue, green and yellow pieces. You need to sort the pieces to the shelves with different colors. How to play?:

- 1) Learn the base colors with your child. Lay out pieces according to the colors.
- 2) Learn numbers with the help of figures. Count how many figures there are of which color. Develop fine motor skills, let your child put the pieces into the pre-cut slit of the correct box. Tell your child to
- count how many figures it has already put in the boxes.

  3) Play a game of «4th is spare» with our happy mailmen. In front of your child, lay down a row of pieces: 3 green and 1 red, but in a random order, and your child has to find the spare piece.



Size: 12×7,5×24,5 cm



#### PSD082 | SORTING-GAME

## Car park

The set includes: 4 chests designed like a truck, food truck, dump truck, truck with animals and 40 pieces for sorting. The child has to sort the items according to the category: concrete - dump truck, bananas - food truck etc. Another way of playing: lay out 3 themes pieces, for example, 3 animals, and the 4th piece will be construction materials, ask your child to find the piece which is not fitting into the category. Inspect the characteristics of each truck, in which way are they similar to each other, and in which way are they different?



Size:  $12 \times 11,8 \times 22,5$  cm /  $3,5 \times 3,5$  cm



#### PSF027 | SORTING-GAME

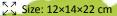
## Service transport

The set includes: 4 chests designed like firetrucks, ambulance, delivery truck, police car and 40 pieces for sorting. Your child has to sort the items according to their category: handcuffs – police car, Syringe – ambulance, etc. Another way of playing the game: lay down 3 themed pieces, for example, 3 police car themed pieces, and the 4th piece is ambulance themed, and ask your child to find the spare piece. Inspect the characteristics of each service car, in which ways are they similar and in which ways are they different?



















#### PSD072 | SORTING-GAME

#### **Figures**

The game consists of 4 chests for sorting the shapes by color, picture and 1 additional chest, where you will be able to find strips for inserting. The set includes 6 strips and 30 figures for sorting by shape and color.



Size: 14,5×6×24 cm



#### PSD071 | SORTING-GAME

#### **Colors**

The game consists of 4 chests for sorting the shapes by color, picture and 1 additional chest, where you will be able to find strips for inserting. The set includes 6 strips and 30 figures for sorting by shape and color.



Size: 14,5×6×24 cm



#### PSD070 | SORTING-GAME

## Count - 2

Magical chest to teach your child counting and colors. The set includes 7 strips with different amount of shapes of vegetables  $\frac{1}{2}$ and fruits: banana, apricot, pear, strawberry, pumpkin, cucumber, tomato, corn, which you have to put correctly into all 4 doublesided chests (with pictures on both sides) according to the color and themed pictures.



Size: 14,5×6×24 cm



#### PSD069 | SORTING-GAME

#### Count - 1

Magical chest to teach your child counting and colors. The set includes 7 strips with different amount of shapes of vegetables and fruits: Pepper, beet, garlic, cabbage, lemon, grape, watermelon and mushroom, which you have to put correctly into all 4 doublesided chests (with pictures on both sides) according to the color and themed pictures.



Size: 14,5×6×24 cm





PSF039 | SORTING-GAME WITH CARDS

## Flower with 7 leaves - 2

The game introduces your child to the colors of the rainbow and sizes of different items «Big, average, small». The leaves can be exchanged. The circles can also be exchanged, you can count them or sort them by color. Additionally, this set includes 12 cards with different tasks.

PSF043 | SHAPES-PUZZLE

Size: 33×24 cm

# Basket with vegetables - 2

The set includes 15 shapes of 5 different vegetables. There are 3 different sized shapes for each vegetable. The smaller shapes are hidden under the bigger shapes. In order to get the shapes out of the base easier, there are small dents in the board. With the help of the game, you can introduce your child to the names of the different vegetables. Learn the concept of "bigger-smaller". Teach sorting items according to their form and sizes.



PSF044 | SHAPES-PUZZLE

## Basket with fruits - 1

The set includes 15 shapes of 5 different fruits. There are 3 different sized shapes for each fruit. The smaller shapes are hidden under the bigger shapes. In order to get the shapes out of the base easier, there are small dents in the board. With the help of the game, you can introduce your child to the names of the different fruits. Learn the concept of «bigger-smaller». Teach sorting items according to their form and sizes.



<sup>K, 7</sup>
∠ Size: 23×16×1,4 cm



PSF052 | SHAPES-PUZZLE | STENCIL

## Which pattern belongs to whom?

Take out all stencils with the picture of animals. Tell your child, that the body of the animals can be covered in fur, feathers or scales, which means that each of them has its own pattern. How to play:

1) Throw all pieces onto the board, without paying attention to whether it is correct or not. Ask your child to point out mistakes.

2) Ask your child to pick the correct pattern of each animal. Insert the pieces into the base according to their patterns, while they are flipped over.

Point out one piece, ask your child to guess which animal hid there according to its pattern. Repeat with your child the names of the animals, and tell your child about the habitat of them.



\[ \frac{\times}{\times} \] Size: 33×24 cm



PSF050 | SORTING-GAME

## Sunflower - Count

With the help of this colorful math-sunflower you can easily learn with your child numbers and teach it to count. The game is also suitable for learning Fractions, and helps to understand and visualize the concept of «parts and whole» in a playful way. The seeds are excellent materials for counting and sorting.



💢 Size: 24 cm



PSF003 | SHAPES-PUZZLE

## Family - Pets 1

The game consists of 12 shapes. The set includes 4 families: Father, Mother and the child. The shapes of one type fits into its special place: first the child, then the mother, and finally the father. Explain the goose family to your child: There are Mother and Father goose,

and the child gosling.

With the help of this game, you can explain elementary math definitions: counting (ordinal and reverse), amount, dimensions «»big-average-small»», and ordering by groups.



Size: 23×16×1,4 cm



PSD077 | SHAPES-PUZZLE

## Family - Pets 2

The game consists of 12 shapes. The set includes 4 families: Father, Mother and the child. The shapes of one type fits into its special place: first the child, then the mother, and finally the father. With the help of this game, you can explain elementary math definitions: counting (ordinal and reverse), amount, dimensions «big-averagesmall», and ordering by groups.



Size: 23×16×1,4 cm











#### PSF025 | PUZZLE

# Human anatomy - girls

You can introduce the different ways, in which the human body is built, to your child in a playful way. Our 5-layered puzzle – a visual guide to learning the human skeleton, muscle tissues, blood circulating system, skin color and the appearance of dressed people. This set includes 38 pieces.





PSF026 | PUZZLE

# Human anatomy – boys

You can introduce the different ways, in which the human body is built, to your child in a playful way. Our 5-layered puzzle – a visual guide to learning the human skeleton, muscle tissues, blood circulating system, skin color and the appearance of dressed people. This set includes 38 pieces



<sup>K, 7</sup>
∠ Size: 23×16×1,5 cm



ubbees.com











PSF063 | SHAPES-PUZZLE

## The sun: color, count and directions

With the help of this colorful math-sunflower you can easily learn with your child numbers and teach it to count. The game is also suitable for learning Fractions, and helps to understand and visualize the concept of «parts and whole» in a playful way. The seeds are excellent materials for counting and sorting.



<sup>►, 7</sup> Size: 33×24 cm

PSF071 | PUZZLE



# PSF072 | PUZZLE

## **Halves: Furniture**

The set includes: 12 themed cards (divided into two pieces) with different cross sections. The divided cards – an interesting educational game, in which you have to combine 2 pieces in order to make a picture. The game helps to develop artistic and logical thinking, learn to understand the connection between a part and the whole thing, improve fine motor skills and attention. The child's task - combine parts in a way, so you get a whole picture.



Size: 23×10×5 cm

#### PSF070 | PUZZLE

## **Halves: Toys**

The set includes: 12 themed cards (divided into two pieces) with different cross sections. The divided cards – an interesting educational game, in which you have to combine 2 pieces in order to make a picture. The game helps to develop artistic and logical thinking, learn to understand the connection between a part and the whole thing, improve fine motor skills and attention. The child's task – combine parts in a way, so you get a whole picture.



Size: 23×10×5 cm



**Halves: Animals** 

The set includes: 12 themed cards (divided into two pieces) with different cross sections. The divided cards – an interesting educational game, in which you have to combine 2 pieces in order to make a picture. The game helps to develop artistic and logical thinking, learn to understand the connection between a part and the whole thing, improve fine motor skills and attention. The child's task - combine parts in a way, so you get a whole picture.



Size: 23×10×5 cm






PSF073 | PUZZLE

# **Halves: Means of transport**

The set includes: 12 themed cards (divided into two pieces) with different cross sections. The divided cards – an interesting educational game, in which you have to combine 2 pieces in order to make a picture. The game helps to develop artistic and logical thinking, learn to understand the connection between a part and the whole thing, improve fine motor skills and attention. The child's task - combine parts in a way, so you get a whole picture.



Size: 23×10×5 cm



PSF074 | PUZZLE

# Halves:Vegetables

The set includes: 12 themed cards (divided into two pieces) with different cross sections. The divided cards – an interesting educational game, in which you have to combine 2 pieces in order to make a picture. The game helps to develop artistic and logical thinking, learn to understand the connection between a part and the whole thing, improve fine motor skills and attention. The child's task - combine parts in a way, so you get a whole picture.



∑ Size: 23×10×5 cm



PSF075 | PUZZLE

#### Halves:Fruits

The set includes: 12 themed cards (divided into two pieces) with different cross sections. The divided cards - an interesting educational game, in which you have to combine 2 pieces in order to make a picture. The game helps to develop artistic and logical thinking, learn to understand the connection between a part and the whole thing, improve fine motor skills and attention. The child's task - combine parts in a way, so you get a whole picture.



Size: 23×10×5 cm



PSF076 | PUZZLE

## **Halves: Clothes and Shoes**

The set includes: 12 themed cards (divided into two pieces) with different cross sections. The divided cards – an interesting educational game, in which you have to combine 2 pieces in order to make a picture. The game helps to develop artistic and logical thinking, learn to understand the connection between a part and the whole thing, improve fine motor skills and attention. The child's task - combine parts in a way, so you get a whole picture.



Size: 23×10×5 cm














#### PSF080 | PUZZLE WITH CARDS

# **Happy drivers**



#### PSF082

## **Lotto: Transport**

In front of you – Lotto for paintings named «Transport». In the vivid box you will be able to find: 52 figures and 13 playing fields: By ground, by air, by space, military, farm, construction, railway, by sea and special transport, and also street signs. How to play: Give all players one playfield with the picture of a different mean of transport. All figures have to be placed into a bag (included in the set) and mixed. Each player must take out a figure one by one. If one of the player gets the same figure as on his picture, he takes it and covers his painting with this figure. The player who manages to completely cover his playing field first, wins.

#### PSD172 | TRIPLE-LAYERED SHAPES-PUZZLE

## Where is the tree-house

A triple-layered shapes-puzzle in form of a tree, on which 9 different animals are living, each of them having its own themed house with numbers of 1-9 (for learning counting). All houses have their individual design, both from the outside and the inside – this is like a hint for your child, so it can find the correct house for each animal. For example, the house of the mouse looks like a piece of cheese. All




4||823720||033792

#### PSD174 | TRIPLE-LAYERED SHAPES-PUZZLE

#### Barn

The shapes-puzzle «Barn» is about 6 families of different animals living on a farm. You have to find the themed house for each of these families. All houses have their individual design, both from the outside and the inside – this is like a hint for your child, so it can find the correct house for each animal. Learn the concept of «big and small», and count the animals. All pieces can be removed easily using your fingers.





Size: 31×23 cm











## Happy tea party



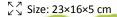
<sup>K, 7</sup> Size: 23×16×5 cm



#### PSD192 | SHAPES-PUZZLE

## **Dress the bears**















#### PSD078 | SHAPES-PUZZLE

# Family - wild animals

The game consists of 12 shapes. The set includes 4 families: Father, Mother and the child. The shapes of one type fits into its special place: first the child, then the mother, and finally the father. With the help of this game, you can explain elementary math definitions: counting (ordinal and reverse), amount, dimensions «big-average-small», and ordering by groups.



<sup>K, 7</sup>
∠ Size: 23×16×1,4 cm



#### PSD086

# **Segens Board: Patterns – 2**

This set includes 18 different colored shapes-puzzles for geometrical shapes. Suggest to your child to find the correct «house» for each geometrical shape. Get your child to pay attention to the fact, that the shape has to fit the house not only by shape, but also by pattern. Please repeat the names of each geometrical shape with your child, so your child can memorize them quicker and easier. Find all similar shapes and count them.



Size: 10×7,5 cm



#### PSF035

# **Segens Board: Fruits**

This box includes 18 board with pictures of different fruits. Suggest to your child to find the correct «house» for each fruit. Get your child to pay attention to the fact, that the shape has to fit the house not only by shape, but also by pattern. Please repeat the names of each fruit with your child, so your child can memorize them quicker and easier. Find all similar shapes of all fruits (whole and split) and count them. Discuss which fruits are sweet and which are sour.



<sup>K, 7</sup>
∠ Size: 10×7,5 cm





#### PSF064 | SHAPE-PUZZLE BIG-LITTLE

### Chickens

This set includes five different sized chickens. This shape-puzzle helps you to explain to your child the concept of size and definitions of «Big, average and small». Learn counting from one to five: suggest to your child to count with you how many characters there are. Place down a few chickens and ask your child to count them and give them funny names. Learn space orientation: which chickens go to the right, and which of them are going to the left?



Size: 29,5×15 cm



#### PSF065 | SHAPE-PUZZLE BIG-LITTLE

#### **Horses**

This set includes five different sized horses. This shape-puzzle helps you to explain to your child the concept of size and definitions of «Big, average and small». Learn counting from one to five: suggest to your child to count with you how many characters there are. Place down a few horses and ask your child to count them and give them funny names. Learn space orientation: which horses go to the right, and which of them are going to the left?



Size: 29,5×15 cm



#### PSF066 | SHAPE-PUZZLE BIG-LITTLE

### **Happy Kitten**

This set includes five different sized kitten. This shape-puzzle helps you to explain to your child the concept of size and definitions of «Big, average and small». Learn counting from one to five: suggest to your child to count with you how many characters there are. Place down a few kitten and ask your child to count them and give them funny names. Learn space orientation: which kittens go to the right, and which of them are going to the left?



Size: 29,5×16 cm



PSF067 | SHAPE-PUZZLE BIG-LITTLE

### **Elephants from Cappadocia**

This set includes five different sized elephants on balloons. This shape-puzzle helps you to explain to your child the concept of size and definitions of «Big, average and small». Learn counting from one to five: suggest to your child to count with you how many characters there are. Place down a few elephants and ask your child to count them and give them funny names. Learn space orientation: which elephants go to the right, and which of them are going to the left?



Size: 29,5×15 cm













#### PSF068 | SHAPE-PUZZLE BIG-LITTLE

# **Puppies-tractor driver**

This set includes five different sized tractor. This shape-puzzle helps you to explain to your child the concept of size and definitions of «Big, average and small». Learn counting from one to five: suggest to your child to count with you how many characters there are. Place down a few tractors and ask your child to count them and give them funny names. Learn space orientation: which tractors go to the right, and which of them are going to the left?



Size: 29,5×15 cm



#### PSF069 | SHAPE-PUZZLE BIG-LITTLE

### Corgi-Mailman

This set includes five different sized dogs. This shape-puzzle helps you to explain to your child the concept of size and definitions of «Big, average and small». Learn counting from one to five: suggest to your child to count with you how many characters there are. Place down a few dogs and ask your child to count them and give them funny names. Learn space orientation: which dogs go to the right, and which of them are going to the left?



Size: 29,5×15 cm



#### PSD045 | SHAPES-PUZZLE

### Hedgehog

Tell your child a fairytale about the friendly families of hedgehogs. Learn the concept of "big" and "small". Help the hedgehogs to find their houses.



PSF040 | SHAPES-PUZZLE

### Who is in the egg?

The double-layered game consists of the upper layer: 10 eggs, each egg is designed with a hint for your child (tail of a snake or the feather of a bird). The lower layer consists of 10 shapes – babies of different animals and birds.



<sup>K, 7</sup>
∠ Size: 33×24 cm



PSF036

### **Segens Board: Vegetables**

This box includes 18 board with pictures of different vegetables. Suggest to your child to find the correct «house» for each vegetable. Get your child to pay attention to the fact, that the shape has to fit the house not only by shape, but also by pattern. Please repeat the names of each vegetable with your child, so your child can memorize them quicker and easier. Find all similar pieces of all vegetables (whole and split) and count them.




Size: 10×7,5 cm



PSF051

### **Segens Board: Means of transport**

This box includes 18 board with pictures of different means of transport. Suggest to your child to find the correct «house» for each mean of transport. Get your child to pay attention to the fact, that the shape has to fit the transport not only by shape, but also by pattern. Find all similar boards with the shapes of rockets, cars, airplane, sailboat and steam locomotive, and talk about to which category of transport it belongs to: by air, by ground, or by sea.



∑ Size: 10×7,5 cm



PSD094

### **Segens Board: Animals**

The game consists of 18 boards with pictures of 6 animals (cat, fox, sheep, hare, horse and bear): pictures of real animals, illustrations and boards with traces of those animals. Suggest to your child to find the correct «house» for each animal. Get your child to pay attention to the fact, that the shape has to fit the transport not only by shape, but also by design. Excercises, using the segens board, will help your child to understand the concept of shapes and colors, increase their attention span, as well the concept of «whole and fractions».



PSF083

### **Segens Board: Sea creatures**

This box includes 18 board with pictures of different sea creatures. Suggest to your child to find the correct «house» for each sea creature. Get your child to pay attention to the fact, that the shape has to fit the sea creature not only by shape, but also by pattern. Find all similar boards with the shapes of Jellyfish, fish, sea stars, dolphins, tortoises and sea horse.



Size: 10×7,5 cm



Size: 10×7,5 cm











PSD198 | BOARD FOR BOYS

# Assemble words using pictures

### (russian language)

The set includes: the base – a board, 74 pieces with letters, 2 pieces with signs and 84 different themed cards: animal sounds, seasons, sports, groceries, body parts, plants, weather etc. The child has to choose the cards and assemble the word using the letters which are drawn on the cards. Assemble words, learn letters and syllables, counting and sorting letters. This game trains your memory and attention. Learn by playing. The child has to choose a card and



<sup>K, 7</sup>
∠ Size: 23×16×5 cm



PSD199 | BOARD FOR GIRLS

### Assemble words using pictures

#### (russian language)

The set includes: the base – a board, 74 pieces with letters, 2 pieces with signs and 84 different themed cards: animal sounds, seasons, sports, groceries, body parts, plants, weather etc. The child has to choose the cards and assemble the word using the letters which are drawn on the cards. Assemble words, learn letters and syllables, counting and sorting letters. This game trains your memory and attention. Learn by playing. The child has to choose a card and assemble.



Size: 23×16×5 cm



PSD194 | SHAPES-PUZZLE

### Vegetables from the outside and inside

Double-layered sorting game with realistic images of vegetables. The lower layer consists of halves of the vegetables (12 pieces), and the upper layer consists of whole vegetables (12 pieces). The game will help to understand the concept of «Fraction and whole», «big and small». Count the vegetables and learn their characteristics: color, size, where they grow and how they taste. Learn by playing.



Size: 33×24 cm



PSF017 | SHAPES-PUZZLE

# Stages of a butterflies development

This set includes 31 pieces. Quadruple-layered puzzle with vivid illustrations. This puzzle has various difficulties: 4, 6, 9 and 12 pieces. On the left you can find picture of all puzzles, which are a great hint for your child. Get to learn the environment by playing.





Size: 23×16×1 cm











PSF018 | SHAPES-PUZZLE

# Stages of a chickens development

This set includes 31 pieces. Quadruple-layered puzzle with vivid illustrations. This puzzle has various difficulties: 4, 6, 9 and 12 pieces. On the left you can find picture of all puzzles, which are a great hint for your child. Get to learn the environment by playing.



<sup>™</sup> Size: 24×16×1 cm



PSD175 | SHAPES-PUZZLE

# Where are the animals? (Forest edition)

The shapes in this game are all animals (removable), and their place of hiding (trees, bushes, cave etc.). All pieces can be removed easily with your fingers and be inserted back into the themed base with pictures.



### Animals on a forest meadow

This Zoo-puzzle consists of 9 animal shapes, which are sitting on a forest meadow. All pieces can be removed easily with your fingers and be inserted back into the base with the picture.





<sup>►, 7</sup> Size: 32×23 cm



<sup>K, 7</sup>
∠ Size: 23×16 cm



#### PSD176 | SHAPES-PUZZLE

### **Animals in carts**

Double-layered shapes-sorting-puzzle «Animals in carts» helps your child to understand the concepts of: color, shapes and sizes, count, sequences, mother and child. Additionally, this game trains fine motor skills, memory, attention, space orientation and logical thinking. This game will be of interest for child aged 1.5 - 2 years old. At this age, children can open (remove) all blankets from children who get hot (give the game to the child in a solved state). Do not forget to voice the correct names of the animal to your child: «Mother fox and child fox», «Mother panda and baby panda», «Mother jaguar and jaguar kitten», «Mother racoon and baby racoon». Do not forget to use your imagination together with your child. Learn by playing.





Size: 32×23 cm

PSD178 | GAME WITH VELCRO AND CARDS

### Repeat after the scheme - Africa

The game consists of a themed board with velcro (learn vertical and horizontal directions) and 14 different animals on velcro. The set also includes cards with visual tasks. The child has to place the animals as the example on the scheme shows. The cards have different themes: silhouette, contour, color and placings. Discuss with your child which of these animals are carnivore and which are herbivore, who is the tallest and who is the heaviest, who has feathers and who has fur? Count the animals and give them funny names. Learn by playing.



Size: 32×23 cm



PSF037 | GAME WITH VELCRO AND CARDS

### **Construction site**

The game consists of a themed board with velcro (learn vertical and horizontal directions) and 16 different things on velcro. The set also includes cards with visual tasks of different difficulties: repeat after the card, contour and silhouette. The child has to place the construction vehicles and tools as the example on the scheme shows.



Size: 33×24 cm











#### PSD173 | 2-IN-1 VELCRO GAME

# Clean-up and feed the child

The game consists of a board with a child on it, rooms in a house, and pieces (interior of the rooms, kitchen with food, restroom), which can be fixated on the board with velcro. The child has to clean up the rooms and fixate all items on their specific places, after that feed the child (the boy is on a stand), play a game of «edible or not edible» (the items have to be put in the boys mouth). You can count and sort the pieces on velcro.



Size: 31×23 cm



PSD180

# **Rotating «Animals»**

The game consists of a rod, which has 3 rotating cubes on it. You have to assemble an owl, fox, racoon and a deer. Rotate the cubes and pick the suitable feet, body and head. The cubes are an excellent trainer for your memory, logical thinking and fine motor skills of babies. The cubes are an excellent trainer for your attention, logical thinking and fine motor skills of babies. Learn by playing.



Size: 19×5 cm



#### PSD181 | FRAMED PUZZLE

### **Sheep and Geese**

Two framed puzzles. Children love this cute framed puzzle (each puzzle has 4 pieces). A great option for travelling.



Size: 23×16 cm



PSD182 | FRAMED PUZZLE

# **Hare and Racoon**

Two framed puzzles. Children love this cute framed puzzle (each puzzle has 4 pieces). A great option for travelling.



Size: 23×16 cm



#### PSD183 | FRAMED PUZZLE

### Hamster and Chicken

Two framed puzzles. Children love this cute framed puzzle (each puzzle has 4 pieces). A great option for travelling.

PSD184 | FRAMED PUZZLE

### **Lions and Tigers**

Two framed puzzles. Children love this cute framed puzzle (each puzzle has 4 pieces). A great option for travelling.





∑ Size: 23×16 cm



Size: 23×16 cm



PSD185 | FRAMED PUZZLE

# **Giraffes and Crocodiles**

Two framed puzzles. Children love this cute framed puzzle (each puzzle has 4 pieces). A great option for travelling.

PSD186 | FRAMED PUZZLE

### **Hedgehog and Bear**

Two framed puzzles. Children love this cute framed puzzle (each puzzle has 4 pieces). A great option for travelling.





Size: 23×16 cm



Size: 23×16 cm
 Size











#### PSD187 | FRAMED PUZZLE

#### **Crows and Owls**

Two framed puzzles. Children love this cute framed puzzle (each puzzle has 4 pieces). A great option for travelling.



Size: 23×16 cm
 Size



PSF024 | PUZZLE

# **Means of transport**

The different pieces are triangular shaped, and the base itself is a hexagon. You have to assemble the puzzle using all triangles in such a way, that you will get the picture of the different means of transport. Demonstrate to your child the meaning of «fraction and whole». You can count the differen means of transport.



Size: 24 cm



### PSD169 | PUZZLE

### **Animals**

The different pieces are triangular shaped, and the base itself is a hexagon. You have to assemble the puzzle using all triangles in such a way, that you will get the picture of an animal. Demonstrate to your child the meaning of «fraction and whole». You can count the animals and search wild, domestic and sea creatures.

<sup>K, ℤ</sup> Size: 24 cm



PSD190

### **Segen Board: New-Years** themed design - geomtrical shapes

Items included: 18 wooden boards with geometrical shapes. Get your baby to find the suitable shape for each «house». Draw your babies attention to the fact, that not only each shape has to fit its house, but also its design. Pronounce the name of each shape, so your baby can memorize them easy and fast. Find all similar shapes and count them.



∑ Size: 10×7,5 cm



PSD188

# Segen Board: New-Years themed design

Items included: 18 wooden boards with geometrical shapes. Get your baby to find the suitable shape for each «house». Draw your babies attention to the fact, that not only each shape has to fit its house, but also its design. Pronounce the name of each shape, so your baby can memorize them easy and fast. Find all similar shapes and count them.



∑ Size: 10×7,5 cm



PSF160 | KIDS GAME

### **Professions**

Learning about professions, children get the chance to broaden their horizon, they develop cognitive activity and certain perception about their surrounding reality. Each profession is valuable, but all of them are different. People should choose the one, which will bring them satisfaction and motivation to achieve something.



PSF150 | KIDS CARD GAME

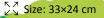
### Cats behind the fence

Included items: 8 Cats. 6 Birds and 35 Boards. The child's task is to carefully assemble the patterns according to the example.



Size: 16×23×5 cm



















#### PSD033 | PUZZLE

### Mother and child

Open the magical chest and find the mother with her child. Tell your child to count all animals and talk about the mother and her children, for example: this is mother-fox and her baby-fox, this is mother-deer and her baby-deer, etc.



<sup>₹,7</sup> Size: 10,5×9,5×12,5 cm



PSD041 | PUZZLE

### **Dinosaurs and emotions**

Learn different emotions together with the dinosaurs. Connect the pieces of each shell by matching the design of each egg.



Size: 29×19,5 cm / 8,5 cm



#### PSD048 | SHAPES-PUZZLE

### Steam locomotive (geometrical shapes)

Learn geometrical shapes, colors and numbers by playing with funny animals. Assemble all wagons with all rainbow colors.



Size: 30,5×23,5 cm



PSD059 | SHAPES-PUZZLE

### Who lives where?

Multi-layered puzzle consists of 11 different houses and 11 different characters. The sorting game your child to understand who lives in which place. Tell your child, for example, why the fish always lives in the water, and not in a nest on a tree. All pieces can be removed easily with your fingers.



Size: 29,5×21 cm











#### PSD083 | SHAPES-PUZZLE

# **Hippo-Pirates**

The puzzle consists of the base (ship) and 13 hippo pirates, which are split by different contours. You have to count and assemble all hippo pirates correctly and put them on the ship. Create an interesting story about the trip of the hippo pirates.



<sup>™</sup>⁄<sub>∠</sub> Size: 31×27 cm



#### PSD119 | CONTOUR-PUZZLE

#### **Tractor**

The contour puzzle is an intersting educational game. If you flip over the puzzle, the pieces will fall out onto your table (or you can remove them with your fingers), the contours of all pieces (yellow) stay in place. Your child has to assemble the puzzle correctly, while the contours serve as a great hint. You can also count the pieces of the puzzle.



<sup>K, ≯</sup> Size: 32×23 cm



#### PSD120 | CONTOUR-PUZZLE

### **Penguin**

The contour puzzle is an intersting educational game. If you flip over the puzzle, the pieces will fall out onto your table (or you can remove them with your fingers), the contours of all pieces (yellow) stay in place. Your child has to assemble the puzzle correctly, while the contours serve as a great hint. You can also count the pieces of the puzzle.







<sup>™</sup> Size: 31×26 cm



#### PSD095 | SHAPES-PUZZLE

# **Associations: Colors -2**

The sorting-game consists of a board with pictures of 5 different colors, and 25 pieces with different characters, which your child has to sort correctly according to the colors. The game helps your child to train associative thinking. You can also count all pieces and play a game of «memory» or «5th is spare».



<sup>™</sup>⁄<sub>2</sub> Size: 31×24 cm



#### PSD087 | CONTOUR-PUZZLE

#### Owl

The contour puzzle is an intersting educational game. If you flip over the puzzle, the pieces will fall out onto your table (or you can remove them with your fingers), the contours of all pieces (yellow) stay in place. Your child has to assemble the puzzle correctly, while the contours serve as a great hint. You can also count the pieces of the puzzle.



Size: 32×23 cm



#### PSD128 | SHAPES-PUZZLE

### Big cats - 1

The themed background of this sorting-game will be very interesting for your child to inspect and learn all small details. All 10 pieces of the vivid cats can be removed and inserted easily into the board. You can also use the pieces to learn counting.



Size: 32,5×23,5 cm











#### PSD129 | SHAPES-PUZZLE

### Big cats – 2

The themed background of this sorting-game will be very interesting for your child to inspect and learn all small details. All 10 pieces of the vivid cats can be removed and inserted easily into the board. You can also use the pieces to learn counting.



Size: 32,5×23,5 cm



#### PSD131 | LACES

# Sheep

Laces – a convenient educational game for travelling, which children love. You can not only lace, but also examine and learn the details of the colorful picture.



Size: 32×18 cm / 4×4,5 cm



#### PSD132 | LACES

### **Fly Agaric**

Laces – a convenient educational game for travelling, which children love. You can not only lace, but also examine and learn the details of the colorful picture.



PSD074 | SHAPES-PUZZLE

### Where and whose pattern is this?

Interesting sorting-puzzle, which helps children to learn and differentiate 8 different animals easily. A game which trains your attention. The upper layer – a puzzle with animals (8 different pieces), and the lower layer – a collage with patterns (colors) of the animals. You have to guess correctly which pattern belongs to which animal.



<sup>K, 7</sup>
∠ Size: 20×16 cm



#### PSD076 | PUZZLE

#### Ice Cream

Sorting-game with 8 different types of popsicles (4 with ears and 4 without ears). Each popsicle is split into 3 parts, all of them can be exchangeв with one another, so you can create your very own and unique popsicle. You can also assemble the popsicle according to the hints we hid on each popsicle: hearts, stars, flowers or sprinkles. All pieces can be removed easily with your fingers.



PSD121 | SHAPES-PUZZLE

### Mice on a rainbow

Vivid themed background, which is very interesting for children to inspect and learn each detail. All 7 cute mouse-shapes can be removed easily with your fingers, and you can also insert them easily back into the board, each having its own spot. All mice are sitting on every color of the rainbow. You can also count all mice and give each an interesting name and create a story. Zoo-Puzzle which trains your attention.



Size: 22,5×15,5 cm




Size: 31,5×23 cm





# **Split Fruits**

Double-layered sorting-game with realistic looking fruits. The lower layer – fruit halves (12 pieces), the upper layer – whole fruits (12 pieces). The game helps your children to understand the concept of «Fractions and whole», «big and small». Count the fruits and learn their characteristics: color, size, where they grow and how they



Size: 32×22,5 cm











#### PSD137 | PUZZLE

### **Breakfast**

Interesting realistic-looking puzzle. The breakfast ingredient can be easily removed with your fingers. You are cooking while your child is helping you. Learn by playing.



Size: 24×24 cm



#### PSD138 | PUZZLE

### **Turtle**

This sorting-game is great for learning colors and understanding the concept of «bigger-smaller», «Fractions and whole». All pieces can be exchanged with one another and can also be removed easily with your fingers. The set includes 10 cards.



<sup>N</sup>⁄<sub>∠</sub> Size: 31,5×23 cm



#### PSD158 | TIC-TAC-TOE GAME

#### Hare and Fox



<sup>K, 7</sup>
∠ Size: Ø15,5 cm / chip 3,3 cm



PSD159 | TIC-TAC-TOE GAME

# **Hedgehog and Bear**



Size: Ø15,5 cm / chip 3,3 cm



#### PSD140 | SHAPES-PUZZLE SMALL

### Kitten 1

Vivid themed background, which is very interesting for children to inspect and learn each detail. All 6 cute cat-shapes can be removed easily with your fingers, and you can also insert them easily back into the board, each having its own spot. You can also count all cats and give each an interesting name and create an interesting travel story.







#### PSD143 | SHAPES-PUZZLE SMALL

#### Kitten 2

Vivid themed background, which is very interesting for children to inspect and learn each detail. All 5 cute cat-shapes can be removed easily with your fingers, and you can also insert them easily back into the board, each having its own spot. You can also count all cats and give each an interesting name and create an interesting travel story.



<sup>N</sup>√ Size: 23×15,5 cm



#### PSD123 | SHAPES-PUZZLE BIG

### **Construction Site**

Vivid themed background, which is very interesting for children to inspect and learn each detail. All 9 pieces of construction equipment can be removed easily with your fingers, and you can also insert them easily back into the board, each having its own spot. You can also count all pieces of equipment and discuss their use-cases.



PSD147 | SHAPES-PUZZLE SMALL

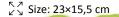
#### Construction – 3

Vivid themed background, which is very interesting for children to inspect and learn each detail. All 9 pieces of construction equipment can be removed easily with your fingers, and you can also insert them easily back into the board, each having its own spot. You can also count all pieces of equipment and discuss their use-cases.



Size: 23×31 cm

















### PSD146 | SHAPES-PUZZLE SMALL

#### Construction – 4

Vivid themed background, which is very interesting for children to inspect and learn each detail. All 9 pieces of construction equipment can be removed easily with your fingers, and you can also insert them easily back into the board, each having its own spot. You can also count all pieces of equipment and discuss their use-cases.



<sup>K, 7</sup>
∠ Size: 23×15,5 cm



PSD160 | TETRIS

#### **Sea Treasures**

Interesting and themed Tetris-puzzle. You have to assemble the sea creatures according to the color and find the 4th spare. Chests with treasures have a lock in form of a certain geometrical shape – pieces with the same shape have to be placed around this chest. Do not forget the numbers from 1-10. The set includes a hint in form of an image. Count all pieces and sort them by color. Go on a treasure hunt with this interesting Tetris game.



Size: 32×22,5 cm



#### PSD161 | TETRIS

### **Constructor**

Interesting Tetris-puzzle for constructor fans. Assemble the houses and place down the owners on the themed board. Count the pieces and sort them by color. The set includes a hint in form of an image.



PSD164 | SHAPES-PUZZLE

### **Penguins - Count**

10 cute penguins, which are split into halves. One half includes a number, and the other half has the same amount of fish. You have to find the matching halves for each penguin by counting the fish or by looking at the color of their hats. Discuss with your child where the penguins live, what they eat and what sound they make. Our penguins also have different emotions. Just like this, learning to count gets even more interesting.



2,5 cm 4 8 2 3 7 2 0 10 3 4 1

<sup>K, 7</sup>
∠ Size: 32×22,5 cm



#### PSD162 | PUZZLE

# **Amazing animals**

9 pictures of animals, which are split in halves. You have to find the matching half, or your can fantasize and create your own animal, for example a «Crocodile-Zebra». Count all animals and tell your



PSD163 | SHAPES-PUZZLE

### **Chicks - Figures**

Vivid and interesting game. Small chicks – 12 pieces of different shapes, which you have to put into the matching spot. All pieces can be removed easily with your fingers. Don't forget to pronounce the names of the figures. Tell your child to count the worms and the chamomile. Create an interesting story about the little chicks, which have a fun time on a meadow.



Size: 32×22,5 cm













#### PSD135-UKR | SHAPES-PUZZLE

# Learn prepositions (ukrainian language)

The sorting game consists of a board which has 25 squares with different characters, which display the definition of the 5 prepositions: near, in, on, behind, in front of. Learning prepositions is even more interesting now. You can also count the pieces and play a game of «memory» or «5th is spare».





Size: 32×22,5 cm




#### PSD127 | TETRIS BIG

### **Construction site**

You have to place down the pieces in such a way, so all of them fit just like in the example (the set includes a hint in form of an image), and you will get a picture of a construction site with differen pieces of equipment. Count all pieces of equipment and discuss their use cases.





<sup>►, →</sup> Size: 32×22,5 cm




#### PSD124 | TETRIS SMALL

### **Construction site**

You have to place down the pieces in such a way, so all of them fit just like in the example (the set includes a hint in form of an image), and you will get a picture of a construction site with differen pieces of equipment. Count all pieces of equipment and discuss their use





весельий тетрис

Size: 23×15,5 cm



#### PSD125 | TETRIS BIG

#### Cats

You have to place down the pieces in such a way, so all of them fit just like in the example (the set includes a hint in form of an image), and you will be able to see where the cats are travelling. Learn the different countries of our planet and count the cats. Tell your child



Size: 32×22,5 cm
















PSF132 | KIDS CARD GAME

### **Animals on cars**

Included items: 42 Pieces and 12 Cards. The child's task is to assemble all cars as shown on the cards, or it can be improvised and



PSF137 | PUZZLE WITH HINTS

### **Christmas tree**

Included items: 33 Pieces and a guide. The child's task is to decorate the christmas tree.



PSF139 | KIDS CARD GAME

### **Christmas tree branch** with decorations

Included items: 30 Pieces and 16 Cards. The child's task is to decorate the christmas tree branch as shown on the cards, or it can be improvised and assembled using your own imagination.



Size: 32×27 cm



4||823720||030913|









PSF138

# **Ukrainian Alphabet**

Owning this set of wooden letters, your child will have an easy time learning and understanding the alphabet. The themed drawings on the letters will help your child memorize these words.



Size: 45×31 cm



PSF093 | 2-IN-1 GAME

### **Little Christmas tree**

Items included: Christmas tree (12 pieces), 12 toys and 16 cards. The primary task is to assemble the christmas tree puzzle, and then decorate it using toys. There are easy cards requiring fewer toys, and then there are more difficult cards, where your child has to think about their spots. Decorate the christmas tree as you like.



PSD189 | PUZZLE

# Animals on a sleigh

The Shape puzzle – an interesting educational game. Each character is easy to remove, while the puzzle's border itself stays in place. The child's task is to correctly reassemble all characters onto the sleigh and count them afterwards.



<sup>K, ≯</sup> Size: 31×27 cm



#### PSF140 | KIDS CARD GAME

### **Happy Snowmen**

Included items: 31 Pieces and 14 Cards. The child has to dress all snowmen as shown on the cards, and pick the right emotion for them, or your own imagination can be used.



<sup>™</sup>⁄<sub>2</sub> Size: 12×32 cm





PSF143 | PUZZLE

# Bear on a plane

The puzzle has to be flipped over, so all pieces fall out. The puzzle's borders stay in place and serve as a hint for the child during the puzzles assembly.



Size: 17×19 cm
 Size



#### PSF144 | PUZZLE

### Horse

The puzzle has to be flipped over, so all pieces fall out. The puzzle's borders stay in place and serve as a hint for the child during the puzzles assembly.



Size: 18×19 cm



PSF145 | PUZZLE

### **Steam Locomotive**

The puzzle has to be flipped over, so all pieces fall out. The puzzle's borders stay in place and serve as a hint for the child during the puzzles assembly.



Size: 17×21 cm











PSF146 | PUZZLE

# **Penguin on Iceskates**

The puzzle has to be flipped over, so all pieces fall out. The puzzle's borders stay in place and serve as a hint for the child during the puzzles assembly.



Size: 19×14 cm



# Gnome

PSF147 | PUZZLE

The puzzle has to be flipped over, so all pieces fall out. The puzzle's borders stay in place and serve as a hint for the child during the puzzles assembly.



Size: 21×14 cm



PSF148

### Puzzle «Snowman»

The puzzle has to be flipped over, so all pieces fall out. The puzzle's borders stay in place and serve as a hint for the child during the puzzles assembly.



PSF149

### **Puzzle «Christmas cookies»**

The puzzle has to be flipped over, so all pieces fall out. The puzzle's borders stay in place and serve as a hint for the child during the puzzles assembly.



<sup>K, ↑</sup>
∠ Size: 23×15 cm



















